

28th May, 2021

BSE Limited Corporate Relationship Department, 1st Floor, New Trading Ring, Rotunda Building, P J Towers, Dalal Street, Fort, Mumbai – 400 001 Ph. 022 - 2272 3121, 2037, 2041, 3719, 2039, 2272 2061 Email: corp.relations@bseindia.com Security Code No.: 532508

National Stock Exchange of India Ltd. Exchange Plaza, 5th Floor, Plot no. C/1, G Block Bandra-Kurla Complex, Bandra (E), Mumbai-400051 Ph. 022 -2659 8237, 8238, 8347, 8348 Email: cmlist@nse.co.in <u>hsurati@nse.co.in</u> Security Code No. : JSL

Sub.: Intimation pursuant to Regulation 30 of SEBI (Listing Obligations and Disclosure Requirements) Regulations, 2015 - Corporate Presentation.

Dear Sir,

Pursuant to Regulation 30 of the Securities and Exchange Board of India (Listing Obligations and Disclosure Requirements) Regulations, 2015, we are enclosing herewith the Corporate Presentation of Jindal Stainless Limited ("the Company"). The same is also being uploaded on the website of the Company- <u>www.jslstainless.com</u>.

Please take the above information on record.

Thanking you.

Yours sincerely, For **Jindal Stainless Limited**

(Navneet Raghuvanshi) Company Secretary

Encl: A/a



Jindal Stainless Ltd. CIN: L26922HR1980PLC010901 Corporate Office: Jindal Centre, 12 Bhikaiji Cama Place, New Delhi - 110066, India Registered Office: O.P. Jindal Marg, Hisar - 125005 (Haryana) India T: +91 11 26188345, 41462000, 61462000 F: +91 11 41659169 E: info@jindalstainless.com Website: www.jindalstainless.com, www.jslstainless.com





Corporate Presentation

JINDAL STAINLESS LIMITED

Disclaimer



This presentation and the accompanying slides (the "Presentation"), which has been prepared by Jindal Stainless Limited (the "Company"), has been prepared purely for information purposes only and is not, and is not intended to be, an offer, or solicitation of offer, or invitation or recommendation or advise to buy or sell or deal with any securities of the Company, and shall not constitute an offer, solicitation or invitation or recommendation or advise to buy or sell or deal with any securities of the Company in any jurisdiction in which such offer, solicitation or invitation or recommendation or advise is unlawful or in contravention of applicable laws. No part, or all, of this Presentation shall be used or form the basis of, or be relied on or referred to in connection with, any contract or investment decision in relation to any securities of the Company. This Presentation is strictly informative and relating to the financial conditions, internal functioning, day to day operations, future events and projections etc. of the Company and this presentation shall not be used or relied upon or referred to in whole or in part, for any purpose whatsoever. The information in this Presentation is being provided by the Company and is subject to change without any notice or liability. This Presentation has been prepared by the Company based on information and data which the Company considers reliable, but the Company makes no representation or warranty, express or implied, whatsoever, and no reliance shall be placed on, the truth, accuracy, completeness, veracity, fairness, integrity, sufficiency and reasonableness of the contents of this Presentation. This Presentation may not be all inclusive and exhaustive and may not contain all of the information that you may consider material. Any liability in respect of the contents of, or any omission from, this Presentation is expressly excluded. This Presentation contains statements about future events and expectations that are forward-looking statements. These statements typically contain words such as "expects" and "anticipates" and words of similar import. Any statement in this Presentation that is not a statement of historical fact is a forward-looking statement that involves known and unknown risks, uncertainties, contingencies and other factors which may cause our actual results, performance or achievements to be materially different from any future results, performance or achievements expressed or implied by such forward-looking statements. None of the future projections, expectations, estimates or prospects in this Presentation should be taken as forecasts or promises nor should they be taken as implying any indication, assurance or guarantee that the assumptions on which such future projections, expectations, estimates or prospects have been prepared are correct or exhaustive or, in the case of the assumptions, fully stated in the Presentation. The Company assumes no obligations or responsibility to update the forward-looking statements contained herein to reflect actual results, changes in assumptions or changes in factors affecting these statements. You unconditionally and irrevocable acknowledge and undertake that you will be solely responsible for your own assessment of the market, the market position, the business and financial condition of the Company and that you will conduct your own analysis and be solely responsible for forming your own view of the potential future performance of the business of the Company. All the risks, liabilities or consequences arising out of or consequent to the use of or reliance on or reference to this Presentation and/or acting on the basis of the analysis/views formed by you, shall be solely borne by you. This Presentation speaks as of the date mentioned herein. Neither the delivery of this Presentation nor any further discussions of the Company with any of the recipients shall, under any circumstances, create any implication that there has been no chanae in the affairs of the Company since that date.

Content



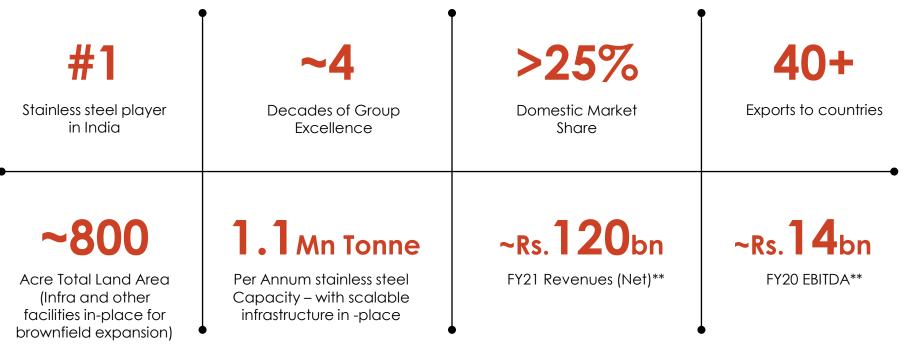


Overview



Snapshot

Jindal Stainless – Pioneers of the stainless steel industry in India



Company Overview

- Largest integrated stainless steel Company in India with manufacturing facilities located at Jajpur, Odisha
- Robust logistics infrastructure, including in-house railway sidings, with close proximity to ports provide strong support to overall operations
 - 'State-of-the-Art' machinery and engineering from the best of European suppliers, capable of producing globally competitive stainless steel products
- Well established distribution network with service center access in both Domestic and overseas market to optimize customer service and deliveries

Product Basket



Integrated Facilities	Unit	Capacity	Equipment Suppliers
Steel Melting Shop (SMS)	MMTPA	11,00,000	SMS Siemag, Germany
Cold Rolled Annealed Pickle (CRAP)	MMTPA	450,000	Andritz, Austria
Ferro Alloys	MMTPA	250,000	SMS Siemag, Germany
Captive Power Plant	MW	264	BHEL, India

Stainless steel Sector Dynamics

.....

Stainless 'Value-Added' Steel

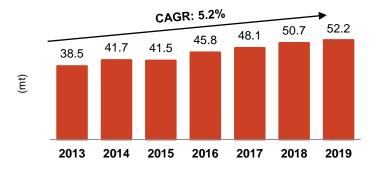




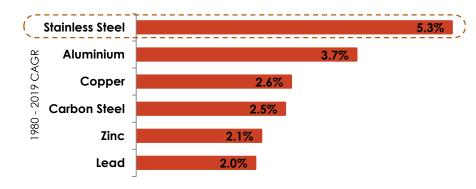
Stainless steel - The "Green wonder Metal"

Favourable sector dynamics...

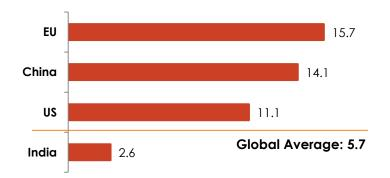
Healthy growth in global stainless steel demand...



...with stainless steel as the fastest growing metal



India continues to be the second largest consumer with consistent growth over the years given its low per capita consumption (in kg)

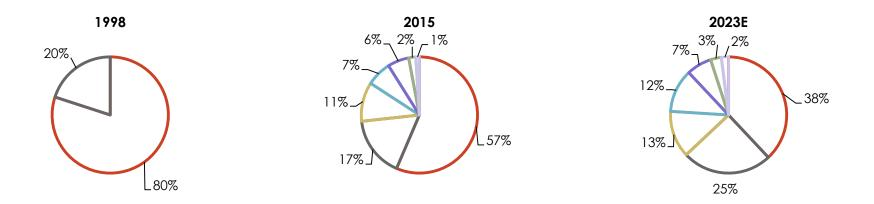


Source: CRISIL, World Bank, ISSF

Consumption Pattern diversifying across categories



10



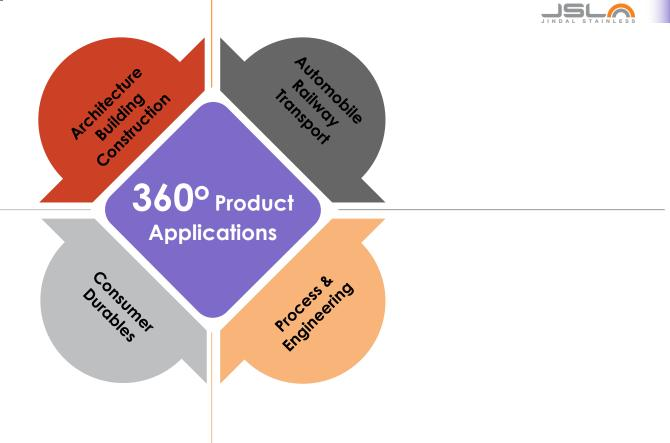
Cookware & Durable Process Industry & Power ART ABC Others Engineering Electro-Mechanical

Over the past 2 decades, stainless steel consumption in India has diversified to new value-added categories of ABC, ART and Process industries from the most primary usage in Cookware/Durables

Source: Stainless - Steel-world.net; JPC-Ministry of Steel-Mindsight Report

Stainless steel Product **Applications**





Jindal Stainless caters to a wide range of products...



Architecture Building Construction (ABC)

















Automobile Railway Transport (ART)









Bus bodies

Exhaust systems, auto chassis, trims, suspension parts, fuel tanks, catalytic convertors

Railway wagons and coaches

Metro coaches









Process & Engineering



Nuclear grade stainless steel for fuel containment and waste handling

Super critical boilers in power plants

Water treatment and drinking water supply

Desalination applications

Chemicals, petro-chemical & fertilizer plants





Consumer Durables


Washing Machine

Microwave

Refrigerator

Utensils

Components thereof



Stainless Steel Growth Drivers



16

Macro factors driving domestic stainless steel usage

	Automobile Railway Transport (ART)	Increasing shift towards manufacturing of stainless steel Railway wagons and coaches New trends in Auto sector like stainless steel fuel tanks, BS-VI compliant exhaust systems, stainless steel bus body, etc. Demand from the ART segment is expected to grow at 8-9% CAGR over the next decade
	Architecture Building Construction (ABC)	Demand from the ABC segment is expected to grow at 10-11% CAGR from 2018-19 to 2022-23
	Process Industries	Food processing and pharmaceuticals are major demand drivers of Stainless steel
	Consumer Goods	Major user segment: Expected growth in demand from Kitchenware and Consumer Durables
	Other Drivers	Other ambitious projects and economic relief packages like, 'Atmanirbhar Bharat Abhiyan', 'National Infrastructure Pipeline; 'Bharatmala Pariyojana', etc. to provide impetus to stainless steel growth directly
		In the Union Budget 2019-20, multiple announcements with regards to improvement of the railway infrastructure have been made
		Furthermore, two-wheeler and healthcare sectors are expected to drive further growth in Stainless steel demand in near to medium term
Source: CPISH		

Source: CRISIL

New Age Applications



Stainless steel body coaches and wagons



Stainless steel Foot-over-bridges



Increased Stainless steel usage in modernization of Railway Infrastructure



Stainless steel emerging as a perfect metal for BS-VI compliant exhaust system



Stainless steel Overhead Water Tanks







Innovative solutions driving usage in newer applications

Key Business Highlights

18

MLEAS

Integrated operations with huge opportunity to drive operating Leverage





High quality infrastructure and facilities in place – 1.1 million tonne capacity with scalable infrastructure

Relatively low capex to support growth over the next few years

Structural initiatives – leading to sustainable turnaround



Lowered logistics cost

- Railway sidings within the plant led to multifold benefits
 - Reduced freight costs & less dependency on cartelized local transporters
 - Improved WC cycle by reducing lead time for RM & FG movement



Diversification and reliable sourcing of Raw Materials

- Expanded resources of Chrome ore
 - Rational pricing mechanism from OMC
 - Captive mines

Innovation-led operational efficiency

- Increased usage of liquid Ferro Chrome and partial substitution of expensive propane with coke oven gas led to significant savings in operational costs
- Recovery of key metals like Nickel and Chromium from the waste produced in the manufacturing process

Improved balance sheet position

- Asset Monetization Plan assisted in unlocking value
 - Deleveraging of the balance sheet and equity infusion helped lower interest burden and serviceability



Created a customeroriented culture

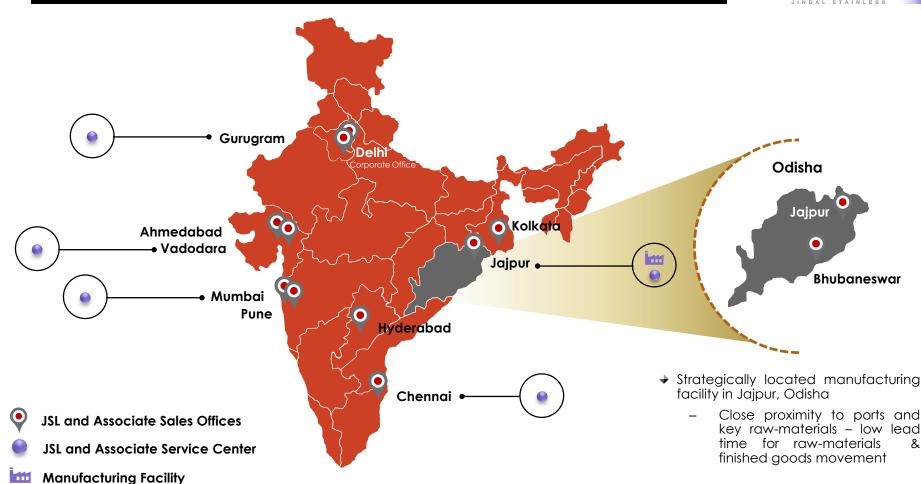
- Expanded distribution network through service centers
- Delivering Just In Time (JIT) services for client stickiness & strengthening relationship
 - Clear edge over imports



Optimal utilization of assets

- Better asset sweating resulted in higher operating leverage
- Created multiple demand drivers by developing the stainless steel ecosystem in the region

JSL – Domestic Footprint

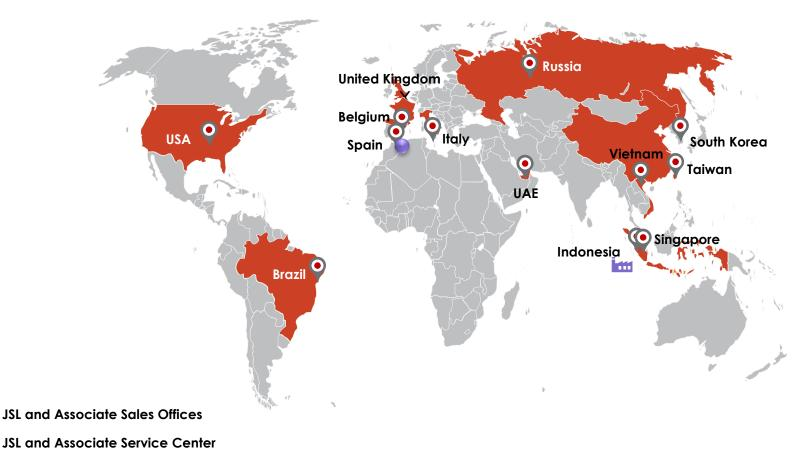


21

JSL – Global Footprint



22



Manufacturing Facility

 \bigcirc

Focus on expanding Brand and Market presence



23

Investing in various Branding & marketing initiatives to enhance overall market potential by: \Rightarrow

- Creating awareness of hygiene and health benefits of stainless steel
- Increase usage of stainless steel in Home and Public Spaces



Road Shows

Exhibitions

Campaigns

Other



Food friendly Health Stainless Steel Utensils





Health first

Brand JSL – To be top of mind

Key Growth Drivers



Structural growth of stainless steel demand in India

- One of the fastest growing value-added metal
- Various Government initiatives to further drive stainless steel demand

Wide range of product applications and new segment penetration

- Increasing premiumization trend and demand shift towards ABC & ART segments
- To leverage presence across verticals to deliver above industry average growth rates

Huge operating leverage

 ~800 acre land – high quality infrastructure in place to support growth with relatively lower capex

Robust Domestic and Global distribution network

- Wide presence across globe through effective distribution network
- Focus on customer engagement to continuously assist healthy demand



Strong management expertise

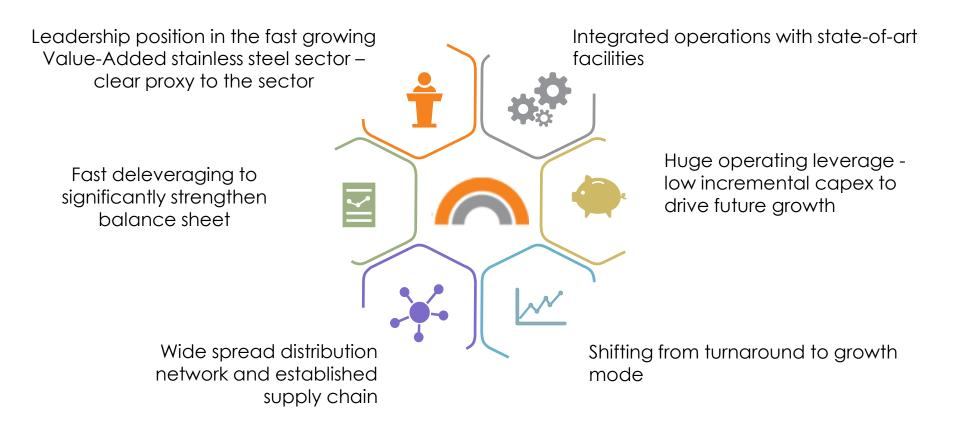
• 4 decades of experience in stainless steel industry to ensure dominant market presence





Leadership Play





Financial and Operational

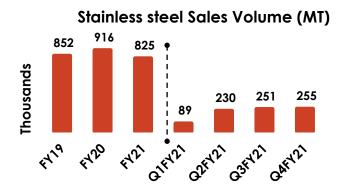
TIR

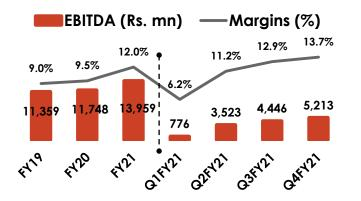


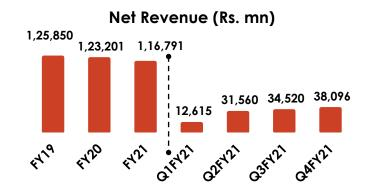
26

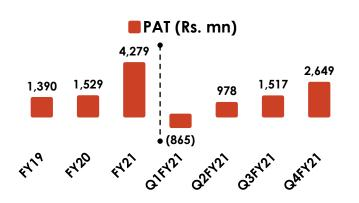
Turnaround in Performance



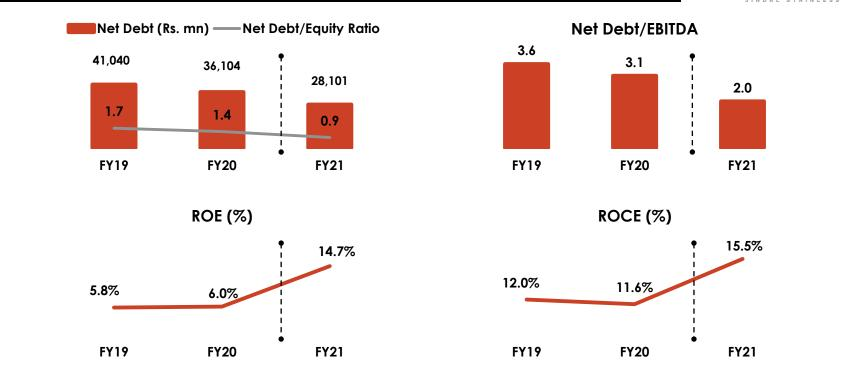








Significantly strengthened Balance Sheet profile




• Consistent focus on deleveraging efficient strategy helped in substantial debt reduction

• Uptick in profitability to help in further balance sheet strength and improve return ratios going forward

1) Net Debt includes short-term & long term debt less cash & investments 2) ROE(%) is calculated as PAT/Avg. Networth 3) ROCE(%) is calculated as EBIT/Avg. Capital employed Note: Standalone Financials

Comfortable Debt Position

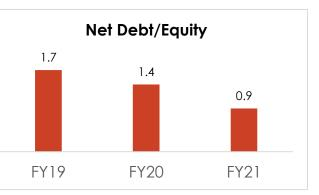
Borrowings (Standalone) (Rs. mn)	As on Mar. 2021	As on Mar.2020	As on Mar.2019
Long term debt	15,303	23,572	20,500
Inter corporate loan from related party#	10,500	9,000	9,000
OCRPS*	-	-	6,950
Total Long term debt	25,803	32,572	36,450
Short term borrowing	3,190	3,976	4,730
Total Debt	28,993	36,547	41,180
Cash & Investments	892	444	140
Net Debt	28,101	36,104	41,040
Long Term Debt Breakup:			
INP Debt	25 803	20 808	31 300



Note: *Optionally Convertible Redeemable Preference Shares # Include the accrued interest; ** Total external Debt reduced by Rs. 9.06 bn in FY21

Borrowings (Subsidiaries) (Rs. mn)	As on Mar. 2021	As on Mar.2020	As on Mar.2019
Long-Term Debt	600	-	-
Short-Term Debt	1,950	2,480	2,700
Total	2,550	2,480	2,700





Note:

- 1) Net Debt/EBITDA calculation based on Standalone financials
- 2) Net Debt includes short-term & long-term debt less cash & investments
- 3) FY21 calculations based on TTM figure

CRISIL Ratings has upgraded the long-term credit facilities of JSL by 3 notches from BBB+ to A+ owing to its market leadership, stable quantum of exports, operating efficiency, profitability and financial risk profile. CRISIL also endorsed its working capital management and consistent debt reduction over the past few years.

Key Milestones achieved





- Obtained all requisite approvals from authorities and successfully exited the Corporate Debt Restructuring (CDR) framework during FY 20 with effect from March 31, 2019.
- Fully paid the recompense of ~Rs. 275 crore (incl. recompense on OCRPS)

Redemption of Optionally Convertible Redeemable Preference Shares (OCRPS) including recompense

• Fully redeemed the outstanding OCRPS of ~Rs. 558 crore along with it's recompense largely through issuance of Nonconvertible Debentures (NCDs) worth Rs. 400 crore to Kotak Special Situations Fund (KSSF)

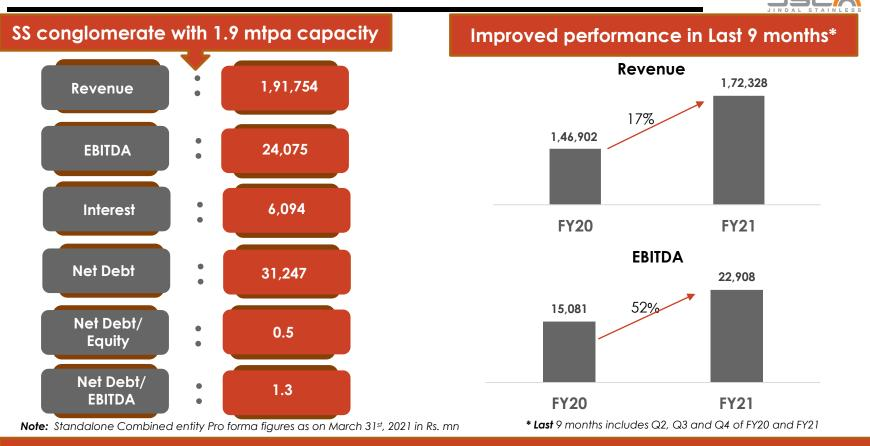
Merger Overview: Complementing strengths



	336	
Key Plant Location	Jajpur, Odisha Raw Material Hub, Port Proximity	Hisar, Haryana Key Consumption Hub Proximity
Stainless Steel (SS) capacities	1.1 MTPA Integrated facility along with backward integration (Ferro Chrome and captive power plant)	0.8 MTPA with Specialized Product Division (SPD) including Blade Steel, Precision Strips and Coin Blank
Infrastructure, Technology and R&D	Latest European 'State-of-the-art' technology. India's largest SS manufacturer. Producing globally competitive SS products Readily leveragable infrastructure for cost efficient brownfield expansion (800+ acre land)	Pioneer SS manufacturing in India. World's largest producer of SS strips for razor blades and India's largest producer of coin blanks
Service Center/Finishing Lines	International	Domestic
Offerings	High volume, wider width offerings. Actively catering to volume oriented sectors like Railways, Auto and Infrastructure	Actively catering to SPD and Niche SS products

JSL

Merged Entity Pro-forma Financials



Strong global footprint & extensive pan India reach with >120 product grades and robust financial positioning

JSL, JSHL Merger: Progressing Well

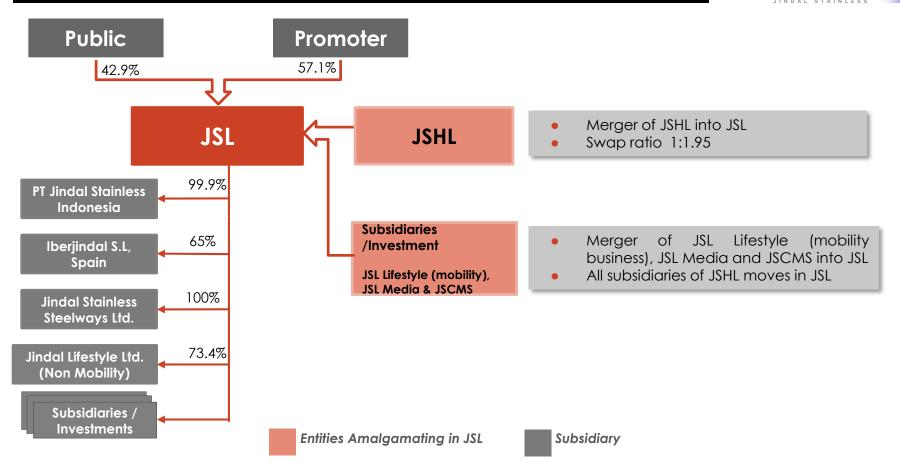


33

APPOINTED DATE	• April 1, 2020
MAJOR EVENTS EXPECTED COMPLETION IN H2 FY22	 Board approval of the scheme of arrangement Stock Exchanges/SEBI approval Shareholders and Creditors approvals NCLT approval Implementation of Scheme

Received Stock Exchanges/SEBI approval in 1st week of March'21, ahead of the expected time
 First motion application filed before the NCLT on March 17, 2021

Proposed Structure Post Merger




Annexure



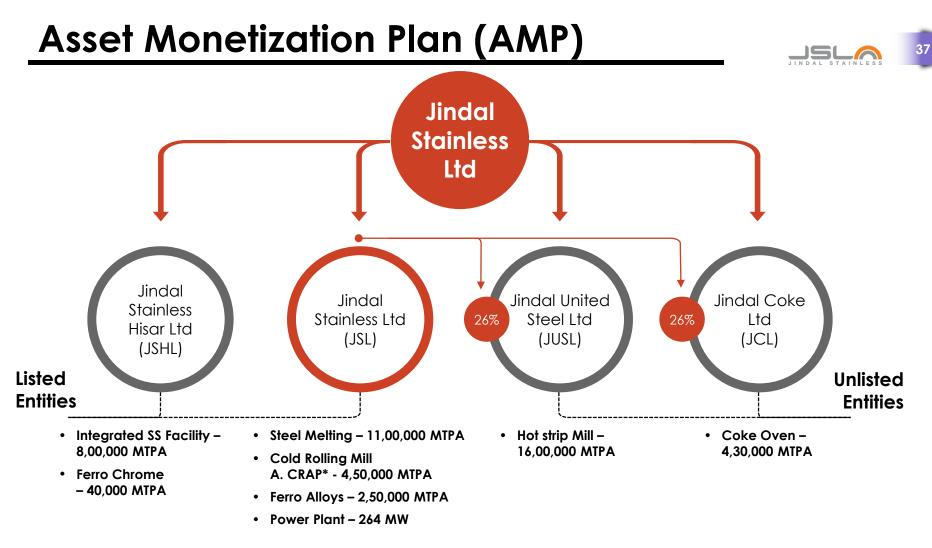
35

Jindal Stainless Ltd





Global Outreach



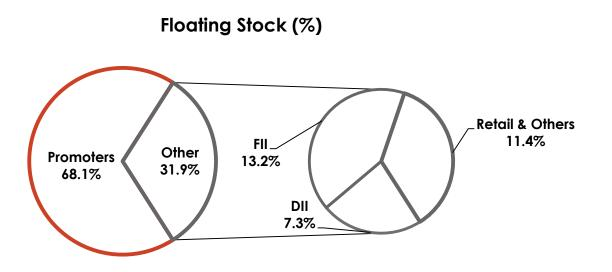
Promoters' pledging: clarification



- There is no loan raised against the promoters' shares (LAS), and therefore there is no linkage between the pledged shares and their market value
- Accordingly, there is no requirement of maintaining any margins, since the aforesaid shares are offered only as an additional collateral/secondary security and the operating companies assets remain as the primary security
- Therefore, any change in the share price does not trigger any margin requirements/calls by lenders

Shareholding Pattern





Contact Us

About Us:

Jindal Stainless Ltd. (JSL) is amongst the leading stainless steel manufacturing companies in the world and India's largest stainless steel manufacturer. The Company operates an integrated stainless steel plant at Jajpur, Odisha. The complex has a total stainless steel capacity of 1.1 million tonnes per annum.

JSL has the 'State-of-the-Art' machinery and engineering from the best of European suppliers, capable of producing globally competitive stainless steel products. The Company has a wellestablished distribution network with service centers in both domestic and an overseas market to serve its customers.

A leader and a name synonymous with 'Enterprise', 'Excellence' and 'Success', Company's ethos mirrors most characteristics similar to the metal it produces; akin to stainless steel JSL is innovative and versatile in its thought process; strong and unrelenting in its operations. JSL's growth over the last 4 decades has been backed by the excellence of its people, value driven business operations, customer centricity, adoption of one of the best safety practices in the stainless steel industry and a commitment for social responsibility.



Goutam Chakraborty / Shreya Sharma Jindal Stainless Ltd. Tel: +91 11 2618 8345 Email: goutam.chakraborty@jindalstainless.com shreya.sharma@jindalstainless.com

Thank You

